# 2018-19 Staff Survey

run on 02/18/2019







1 survey(s) 64 response(s)

**Report Filters** 

Ethnicity: N/A **Tag:** N/A School: N/A

Gender: Role: N/A N/A

**Experience:** N/A Race:

N/A



1 survey(s) 64 response(s)



#### **AdvancED Certified Content**

## **Report Summary**

**Overall Score: 3.46** 

Network Average: 4.08



#### **By Survey Section**



**Purpose and Direction: 3.68** 

Network Average: 4.22



**Teaching and Assessing for Learning: 3.3** 


Network Average: 3.97





Network Average: 4.08


**Using Results for Continuous** Improvement: 3.53

Network Average: 4.1









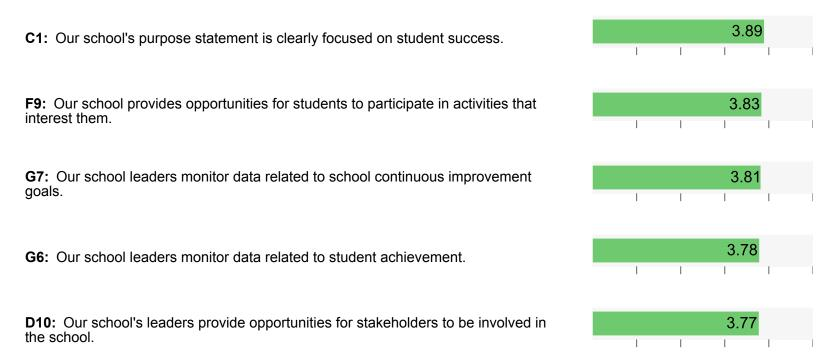


1 survey(s) 64 response(s)



**AdvancED Certified Content** 

## **Highest Scoring Items**





### 2018-19 Staff Survey

run on 02/18/2019



Staff Survey for Schools

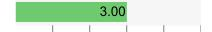
1 survey(s) 64 response(s)




#### **AdvancED Certified Content**

## **Lowest Scoring Items**

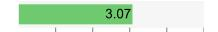
**E16:** In our school, a formal process is in place to support new staff members in their professional practice.




**E15:** In our school, staff members provide peer coaching to teachers.




**E2:** All teachers in our school personalize instructional strategies and interventions to address individual learning needs of students.



**F3:** Our school provides sufficient material resources to meet student needs.



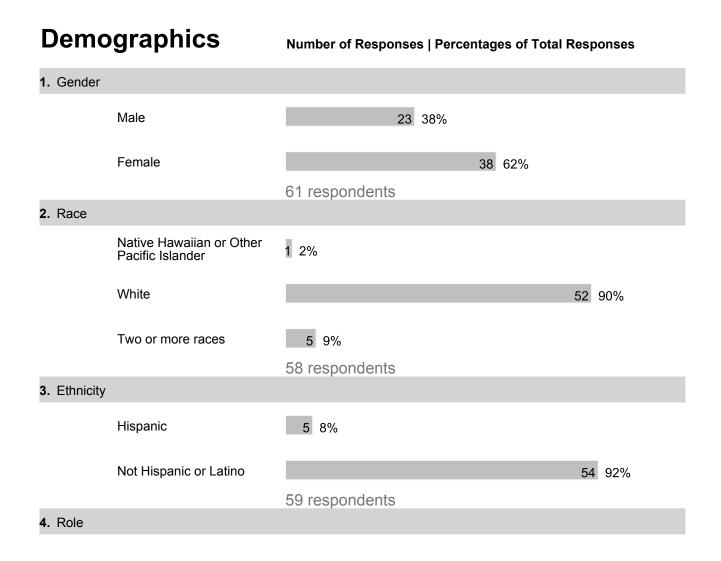
**E6:** All teachers in our school provide students with specific and timely feedback about their learning.

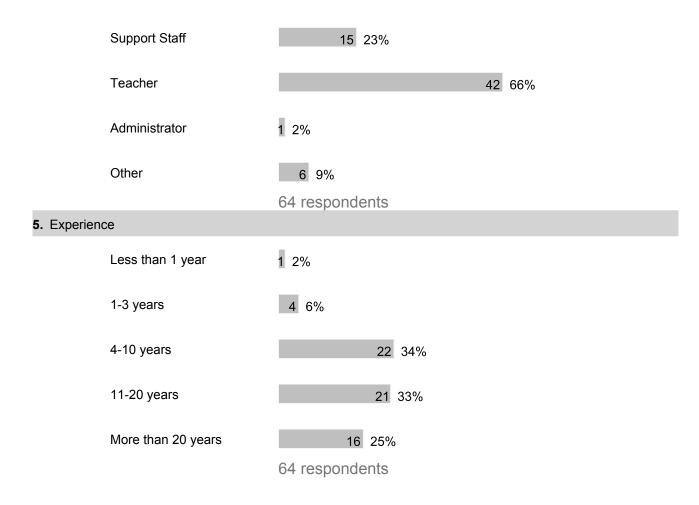




1 survey(s) 64 response(s)









1 survey(s) 64 response(s)



#### AdvancED Certified Content

## C. Purpose and Direction

Section score: 3.68 Network average: 4.22	Strongly Agree	Agree	Neutral	Disagree	Strongly Disagree	Not Applicable
	5	4	3	2	1	
			Number	of Respons	es	
		Pe	rcentage o	of Total Res	ponses	
Our school's purpose statement is clearly focused on student success.	9	3	34	13	1 0	0
	<b>16%</b> 57 respondent		)% 2	23% 29	% 0%	0%
2. Our school's purpose statement is formally reviewed and	5	3	30	16	4 1	1
revised with involvement from stakeholders.	<b>9%</b> 57 respondent		3% 2	28% 7	% 2%	2%
3. Our school's purpose statement is based on shared	6	2	28	17	5 1	0
values and beliefs that guide decision-making.	11% 57 respondent		9% 3	30% 9	% 2%	0%
4. Our school's purpose statement is supported by the	8	3	80	14	3 2	0
policies and practices adopted by the school board or governing body.	14% 57 respondent		3% 2	25% 5	% 4%	0%

**5.** Our school has a continuous improvement process based on data, goals, actions, and measures for growth.

8	28	13	7	1	0
14%	49%	23%	12%	2%	0%
57 respondents					

D. Governance and Leadership  Section score: 3.49 Network average: 4.12	Agree	Agree	Neutral	Disagre		ongly agree	Not Applicable
	5	4	3	2		1	
			Number	of Respo	nses		
		Pe	rcentage	of Total Re	espons	es	
4. Our calcalle managing had a graph and had a graph a	8	1	9	15	7	1	1
<ol> <li>Our school's governing body or school board complies with all policies, procedures, laws, and regulations.</li> </ol>	16% 51 respondents	37		29%	14%	2%	2%
2. Our school's governing body or school board maintains a	6	1	8	17	7	2	1
distinction between its roles and responsibilities and those of school leadership.	12% 51 respondents	<b>35</b>	% 3	33%	14%	4%	2%
3. Our school's leaders support an innovative and	6	1	8	11	12	4	0
collaborative culture.	12% 51 respondents	<b>35</b>	% 2	22%	24%	8%	0%
4. Our school's leaders expect staff members to hold all	10	2	3	9	3	6	0
students to high academic standards.	20% 51 respondents	<b>45</b>	% 1	18%	6%	12%	0%
5. Our school's leaders hold themselves accountable for	8	1	7	13	7	6	0
student learning.	16% 51 respondents	<b>33</b>	% 2	5%	14%	12%	0%
<b>6.</b> Our school's leaders hold all staff members accountable	9	2	6	8	6	2	0
for student learning.	18% 51 respondents	<b>51</b>	% 1	6%	12%	4%	0%
7. Our school's leaders regularly evaluate staff members on criteria designed to improve teaching and learning.	8	2	7	9	3	4	0

8.	Our school's leaders ensure all staff members use
SU	pervisory feedback to improve student learning

- **9.** Our school's leaders engage effectively with all stakeholders about the school's purpose and direction.
- **10.** Our school's leaders provide opportunities for stakeholders to be involved in the school.

<b>16%</b> 51 respondents	53%	18%	6%	8%	0%
8	23	10	8	2	0
16% 51 respondents	45%	20%	16%	4%	0%
8	18	14	8	3	0
16% 51 respondents	35%	27%	16%	6%	0%
9	26	11	4	1	0
18% 51 respondents	51%	22%	8%	2%	0%

E. Teaching and Assessing for Learning Section score: 3.3 Network average: 3.97	Strongly Agree 5	Agree 4	Neutral 3	Disagree 2	Strongly Disagree 1	Not Applicable
			Number	of Respon	ses	
		Pe	rcentage o	of Total Res	ponses	
1. All teachers in our school monitor and adjust curriculum,	4	1	6	12	8 3	1
instruction, and assessment based on data from student assessments and examination of professional practice.	9% 44 respondents	<b>36</b>	2%	7% 1	8% 7%	2%
2. All teachers in our school personalize instructional strategies and interventions to address individual learning needs of students.	3	1	6	10	10 4	1
	7% 44 respondents	<b>36</b>	2%	3% 2	3% 9%	2%
3. All teachers in our school regularly use instructional	3	1	7	13	6 4	1
strategies that require student collaboration, self-reflection, and development of critical thinking skills.	7% 44 respondents	<b>39</b>	% 3	0% 1	4% 9%	2%
4. All teachers in our school use a variety of technologies as	5	2	0	8	8 2	1
instructional resources.	11% 44 respondents	<b>45</b>	1	8% 1	8% 5%	2%
5. All teachers in our school use a process to inform	5	1	9	11	7 1	1
students of their learning expectations and standards of performance.	11% 44 respondents	<b>43</b>	2%	5% 1	6% 2%	2%
<b>6.</b> All teachers in our school provide students with specific	4	1	5	12	8 4	1
and timely feedback about their learning.	9% 44 respondents	<b>34</b>	% 2	7% 1	8% 9%	2%

7. All teachers in our school use multiple types of	3	17	14	6	3	1
assessments to modify instruction and to revise the curriculum.	7% 44 respondents	39%	32%	14%	7%	2%
8. All teachers in our school use consistent common	5	15	11	9	3	1
grading and reporting policies across grade levels and courses based on clearly defined criteria.	11% 44 respondents	34%	25%	20%	7%	2%
<b>9.</b> All teachers in our school participate in collaborative learning communities that meet both informally and formally across grade levels and content areas.	7	17	10	6	3	1
	16% 44 respondents	39%	23%	14%	7%	2%
<b>10.</b> All teachers in our school have been trained to implement a formal process that promotes discussion about student learning (e.g., action research, examination of student work, reflection, study teams, and peer coaching).	. 6	17	13	5	2	1
	14% 44 respondents	39%	30%	11%	5%	2%
<b>11.</b> In our school, challenging curriculum and learning experiences provide equity for all students in the development of learning, thinking, and life skills.	7	20	8	6	3	0
	16% 44 respondents	45%	18%	14%	7%	0%
<b>12.</b> In our school, related learning support services are	5	15	16	2	6	0
provided for all students based on their needs.	11% 44 respondents	34%	36%	5%	14%	0%
13. In our school, a formal structure exists so that each	6	15	11	8	4	0
student is well known by at least one adult advocate in the school who supports that student's educational experience.	14% 44 respondents	34%	25%	18%	9%	0%
<b>14.</b> In our school, all staff members use student data to	5	16	15	5	3	0
address the unique learning needs of all students.	11% 44 respondents	36%	34%	11%	7%	0%
<b>15.</b> In our school, staff members provide peer coaching to	4	11	15	7	6	1
teachers.	9% 44 respondents	25%	34%	16%	14%	2%
<b>16.</b> In our school, a formal process is in place to support new staff members in their professional practice.	4	12	13	7	8	0

	<b>9%</b> 44 respondents	27%	30%	16%	18%	0%
<b>17.</b> In our school, all staff members participate in continuous professional learning based on identified needs of the school.	4	23	12	2	3	0
	<b>9%</b> 44 respondents	52%	27%	5%	7%	0%
<b>18.</b> In our school, a professional learning program is designed to build capacity among all professional and support staff members.	4	21	13	5	1	0
	9% 44 respondents	48%	30%	11%	2%	0%
19. In our school, all school personnel regularly engage	5	14	18	5	2	0
families in their children's learning progress.	11% 44 respondents	32%	41%	11%	5%	0%
<b>20.</b> In our school, all stakeholders are informed of policies, processes, and procedures related to grading and reporting.	6	18	13	4	3	0
	14% 44 respondents	41%	30%	9%	7%	0%

F. Resources	and	Support
Systems		

F. Resources and Support Systems	Strongly Agree	Agree	Neutral	Disagree	Strongly Disagree	Not Applicable
Section score: 3.46 Network average: 4.08	5	4	3	2	1	

Ç	5	4	3	2	1			
	Number of Responses							
	Percentage of Total Responses							
Our school provides qualified staff members to support	5	19	6	6	3	0		
student learning.	13% 39 respondents	49%	15%	15%	8%	0%		
2. Our school provides instructional time and resources to support our school's goals and priorities.	4	18	8	6	2	1		
	10% 39 respondents	46%	21%	15%	5%	3%		
3. Our school provides sufficient material resources to meet	4	12	10	7	4	2		
student needs.	10% 39 respondents	31%	26%	18%	10%	5%		
	6	17	8	5	2	1		
4. Our school provides protected instructional time.	15% 39 respondents	44%	21%	13%	5%	3%		
5. Our school provides a variety of information resources to	6	17	12	3	1	0		
support student learning.	15% 39 respondents	44%	31%	8%	3%	0%		
<b>6.</b> Our school provides a plan for the acquisition and	4	16	12	5	2	0		
support of technology to support student learning.	10% 39 respondents	41%	31%	13%	5%	0%		

7. Our school provides a plan for the acquisition and	4	18	9	6	1	1
support of technology to support the school's operational needs.	10% 39 respondents	46%	23%	15%	3%	3%
8. Our school provides high quality student support services	5 5	13	11	4	6	0
(e.g., counseling, referrals, educational, and career planning).	13% 39 respondents	33%	28%	10%	15%	0%
<b>9.</b> Our school provides opportunities for students to participate in activities that interest them.	7	22	7	2	1	0
	18% 39 respondents	56%	18%	5%	3%	0%
<b>10.</b> Our school maintains facilities that support student	4	20	9	4	2	0
learning.	10% 39 respondents	51%	23%	10%	5%	0%
<b>11.</b> Our school maintains facilities that contribute to a safe	4	19	9	6	1	0
environment.	10% 39 respondents	49%	23%	15%	3%	0%

# G. Using Results for Continuous Improvement

Section score: 3.53 Network average: 4.1

Strongly Agree	Agree	Neutral	Disagree	Strongly Disagree	Not Applicable
5	4	3	2	1	

<b>C</b>	5	4	3	2	1				
	Number of Responses  Percentage of Total Responses								
Our school uses multiple assessment measures to	5	13	13	2	1	1			
determine student learning and school performance.	14% 35 respondents	37%	37%	6%	3%	3%			
2. Our school employs consistent assessment measures	4	11	11	5	3	1			
across classrooms and courses.	11% 35 respondents	31%	31%	14%	9%	3%			
3. Our school has a systematic process for collecting,	5	14	11	3	2	0			
analyzing, and using data.	14% 35 respondents	40%	31%	9%	6%	0%			
<b>4.</b> Our school ensures all staff members are trained in the	5	12	11	6	1	0			
evaluation, interpretation, and use of data.	14% 35 respondents	34%	31%	17%	3%	0%			
5. Our school uses data to monitor student readiness and	5	15	8	6	1	0			
success at the next level.	14% 35 respondents	43%	23%	17%	3%	0%			
6. Our school leaders monitor data related to student	6	16	12	0	1	0			
achievement.	17% 35 respondents	46%	34%	0%	3%	0%			
7. Our school leaders monitor data related to school continuous improvement goals.	6	15	14	0	0	0			

**17% 43% 40% 0% 0% 0%** 35 respondents

## **H. Open-Ended Questions**

- 1. What do you like best about our school?
- 2. What do you like least about our school?
- 3. What is one suggestion you would like to offer to improve our school?